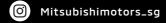
#### MITSUBISHI SHOWROOM:

239 Alexandra Road S(159930) Tel: 6473 9722

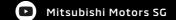
#### **CORPORATE SALES:**

239 Alexandra Road, Level 2 S(159930) Tel: 6470 8686









# ECLIPSE CROSS









## Styled to delight

New destinations. Unprecedented encounters. The ECLIPSE CROSS gives you the confidence to boldly take that first step into the unknown. It's the stylish coupe SUV that adds enjoyment to your daily life.




There's no ideal path to success—it's full of unexpected turns and curves. However unique your destination, the ECLIPSE CROSS helps you discover your passions to guide you to your goals.






Open the door and take a seat—it's the moment the enjoyment starts. The moment you notice its purposeful design and feel the refinement with your fingertips. It's from here you boldly start each day.







Face new challenges. Feed your curiosities. Do what you want, when you want-all at a moment's notice. With this much space, it's easy to fulfil any of your desires.



#### Luggage space

Load up to four 9-inch golf bags in the spacious 405L luggage area. The 6:4 split rear seats can be easily folded down for even more cargo space.



#### Reclining rear seat

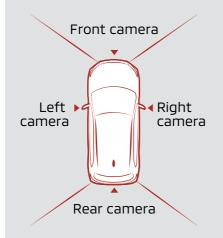
The rear seats have a reclining feature to set the seats to your preferred position for a comfortable driving experience.





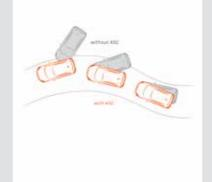
Make the most of each day. Enjoy each moment and aim even higher. These reliable safety features you can trust give you the confidence to keep moving ahead.






#### **Multi Around Monitor** (Style variant only)

Park safely and conveniently. Cameras mounted on the front, rear, and sides of the vehicle work together to display various views of your vehicle (including a bird's-eye view) to reveal blind spots.



#### **Active Stability** Control (ASC)

When wheels lose their grip on slippery surfaces or while turning, ASC automatically adjusts engine output and applies braking force at the appropriate wheels to help maintain control and prevent skidding.



#### **7 SRS AIRBAGS**

Front airbags, side airbags, curtain airbags and a driver's knee airbag help protect you and your passengers in the event of a collision.





Explore the latest, buzzing, vibrant restaurant scenes conveniently with your smartphone. As you navigate your world freely from inside, there's no limit to the fun you can have.





#### Smartphone Link Display Audio (Style variant only)

Simply connect your smartphone to the USB port to use your favourite apps to browse maps, play music, make hands-free calls, and more.



When you connect your iPhone to your car, you can use the following main features of Apple CarPlay.

•MAPS •MUSIC •PHONE •Siri •MESSAGES •APPS

Note: iPhone, Siri and Apple CarPlay are trademarks of Apple Inc., registered in the U.S. and other countries. For more information: www.apple.com/ios/carplay/  $\,$ 



When you connect your Android smartphone to your car, you can use the following main features of Android Auto.

•MAPS •MUSIC •PHONE •Google Assistant •MESSAGES •APPS Note: Google, Google Assistant, Android, Android Auto and other related marks are trademarks of Google LLC. For more information: www.android.com/auto/

### **TECHNICAL SPECIFICATIONS & EXTERIOR COLOURS**

Capacity (cc) 1,499 Max Power (ps/rpm) 163/5,500

Max Torque (Nm/rpm) 250/2,400 - 2,500

**Fuel System** Electronically Controlled Direct Injection

**Engine Type** DOHC MIVEC (4B40), 4-Cylinder, 16 Valve Petrol with Turbocharger & Intercooler

**Wheel Drive** 

**Transmission** INVECS-III CVT (Continuously Variable Transmission) with 8-Speed Sports Mode

Top Speed (km/h) 200 0-100km (sec) 9.7

Fuel Economy (१/100 km) 6.9 (14.5 km/l)

Fuel Tank Capacity (१) 63

**VES Banding** В

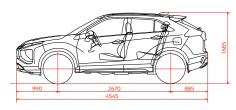
Carbon Emission (CO2) 157g/km

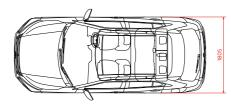
Curb Weight (kg) 1,450-1,486 (Classic) / 1,475-1,536 (Style)

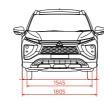
Length/Width/Height (mm) 4,545/1,805/1,685

Wheelbase (mm) 2,670 Turning Radius (m) 5.3

**Tyre Size** 215/70 R16 (Classic) / 225/55 R18 (Style)









All measurements in millimeters

#### **BODY COLOUR**



White Diamond [W85] NEW



Bronze Metallic [C21]



Black Mica [X42]

Lightning Blue Mica [D06]





Sterling Silver Metallic [U25]



At Cycle & Carriage, we take pride in the competence of our aftersales staff, who are fully qualified to look after your Mitsubishi vehicle. Our team is always up to date with the latest developments thanks to a rigorous ongoing training programme conducted by our in-house trainers, as well as trainers from the Manufacturer. With more than a century in the automotive industry, you can entrust your vehicle to us. We use the latest recommended diagnostic system, Grade A genuine parts and the right specifications of lubricants and consumables, to keep your Mitsubishi vehicle running at its optimal condition.



#### YOU ALSO RECEIVE PEACE OF MIND WITH **OUR WARRANTIES:**

Parts replacement: 2 years or 40,000 km\*, whichever comes first.

Tyres replacement: 5 years\* from date of purchase.

We also provide services such as guaranteed turnaround Express Service+, Service Plans and many more.

- \* Terms & conditions apply.
- + 30% off final bill if we do not turn around within the guaranteed time.





#### 10-YEAR ENGINE WARRANTY AND **5-YEAR UNLIMITED MILEAGE WARRANTY**

Drive in total comfort and security. All Mitsubishi passenger cars\* will come with a 10-year engine warranty<sup>†</sup> and a 5-year unlimited mileage warranty.

- \* Exclude electric models, commercial and private hire vehicles.
- † Subject to a maximum mileage of 200,000 km or 10 years, whichever comes first. Terms and conditions apply

#### MITSUBISHI 24/7 **ROADSIDE ASSISTANCE**

We know sometimes the unexpected happens. Please call our 24-hour hotline at 6475 9500 for any emergencies and we will be glad to assist.

#### **CUSTOMER ASSISTANCE**

As your trusted partner, our Customer Assistance is always ready to help you with any enquiry or feedback. Simply call 6471 9111 or email CustomerAssistanceCentre@cyclecarriage.com.sg.

13

DIMENSIONAL VIEWS