
Movement that inspires.

At Kia, we believe movement inspires ideas. Great ideas come to you when you're on the move. Whether you're walking, traveling on a train or driving. It's why we create the spaces and the time you need to bring ideas to life.

X All information and illustrations are subject to change without notice. Specifications may vary. Please contact Cycle & Carriage Kia Pte Ltd for current information. Body colours shown are only indicative. Visuals shown are for illustration purpose only. Printed in October 2021.









Cycle & Carriage Kia Pte Ltd Kia Showroom: 239 Alexandra Road S159930, Tel: 6866 1666 Corporate Showroom: 239 Alexandra Road, Level 2, S159930, Tel: 6470 7377





A whole new level.

dian.

Building on a solid legacy of all-weather practicality, the Kia Sorento arrives with an all-new platform designed for superior safety and performance. Roomier and more inviting, it's also an SUV that's easy to get comfortable with. And when it comes to driving, it's the most fun Sorento ever.

The bold new look of practicality.

The aesthetic details of the Sorento are firmly grounded in functionality. You can see it in the aerodynamic wheel spokes, the position-establishing geometric LED lamps, and the air intakes that cool brake and engine components. From any side, these practical improvements result in strikingly bold design.





19-inch alloy wheels (GT Tech Pack only)

LED headlights



LED rear combination lamps

An SUV engineered to please drivers.

New, responsive engines and transmissions make driving a pure joy. Nimble steering and an agile suspension help keep you in control, while ensuring that the ride remains smooth. With a clear performance edge, the Sorento is never boring, and it's always ready to pull its weight.

KN

KMQ 0319



An intriguingly alluring profile.

The Sorento exudes a sense of excitement and anticipation. Its sleek lines seem poised for action, and seven people can ride in comfort while being protected by advanced handling dynamics and forward-thinking safety features. Occupants will also enjoy Sorento's truly empowering connectivity. Now more than ever, practicality is a good look. The Sorento cuts through the air with a drag coefficient of 0.32, the lowest of all Kia SUVs. The secret is in the details, like the rearspoiler garnish, sub-frame panels, and wheel designs. They add up to a quieter, more stable ride, and lower fuel consumption.



Seamless delivery of the information you need.

Being a driver is not what it used to be. Modern technology means that there is now an infinite supply of information out there, so prioritization is everything. The Sorento surrounds you with a simple presentation of only crucial data, while keeping distractions to an absolute minimum. Its simplicity will grow on you from the very start.



Bluetooth multi-connection

Stay connected with your devices. Two paired Bluetooth® phones can be connected at the same time for streaming music. Only one phone can be used for hands-free calls.



10.25-inch Touchscreen Infotainment System

The pinchable, zoomable, high-resolution display presents data for navigation and audio, as well as the rear view monitor and parking guidance. The customizable screen can be split into two views at once, and voice controls are now integrated.





12.3" TFT LCD supervision cluster (SX Tech Pack & GT Tech Pack only) The supervision cluster intelligently presents speed, warnings, and navigation cues. The different themes according to the drive modes make each drive feel more engaging.



TFT-LCD type Head-up display (SX Tech Pack & GT Tech Pack only) The head-up display projects an image equivalent to an 8.5-inch screen onto the windshield, enabling you to monitor speed, remaining distance to empty, cruise control, and DRIVE WiSE system data without having to take your eyes away from the road.



Wireless smartphone charger

Now with up to 15W of electric power, the charging pad in the front center console bin lets you charge compatible mobile phones wirelessly. The display shows orange while charging and turns green when charging is complete.



Ample luggage space

Behind the third-row seats is 187 liters of cargo space, enough for two suitcases or golf bags. Fold the third row flat to increase cargo space to 616 liters.

Seat variations



Seven seats for maximum flexibility

The Sorento is available with comfortable seating for five or seven. The second row can be configured into two separate foldable seats with armrests, or a 60:40 split-folding row of three seats. The third row includes two separately foldable seats. Fold some or all seatbacks to expand the cargo space.



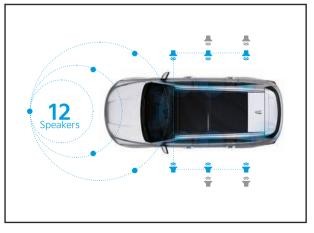
Easy entry and exit

Second-row seats slide and fold to offer walk-in accommodation for third-row occupants. Lift the walk-in handle to slide the seat forward, and press the walk-in button to fold the seatback forward.



Smart power tailgate

Simply stand behind the vehicle for three seconds while holding the smart key, and the tailgate will open automatically. You can even set the opening height to fit your preferences.



BOSE Sound System (SX Tech Pack & GT Tech Pack only) The advanced BOSE Sound System create full-bodied sound reproduction.

Space for big adventures and everyday escapes.

The Sorento is about possibilities and practicality. It provides the perfect space for relaxation as well as amazing flexibility in case you need to make room for an unusually large purchase, help a friend move, or disappear into the countryside for a long weekend.



1st row seat back USB charger



Rear door armrest cup holder



Seatback double pocket



3rd row armrest cup holder

An extra set of eyes to keep you protected at all times.

Tapping into the power of the latest sensing technology and intelligent processing, the Sorento helps you stay aware of your position and the movement of the vehicles, bicycles and pedestrians around you. It can even step in to help prevent collisions and keep pedestrians safe.



Lane Keeping Assist (LKA) (SX Tech Pack & GT Tech Pack only) There's no need to worry about drifting out of your lane. LKA monitors your position in the lane, and if you begin to wander to either side, it alerts you and even steers you back into place to keep



Blind-spot View Monitor (BVM) (SX Tech Pack & GT Tech Pack only) Activate the turn signal and BVM will present live video footage on the instrument cluster of other vehicles in the blind spot on the side of the intended lane change.



Smart Cruise Control (SCC) (SX Tech Pack & GT Tech Pack only)

you precisely where you need to be.

With a simple touch of a button, SCC will maintain the driver's selected speed. Using the front view camera and front radar, the system allows the vehicle to automatically maintain a safe following distance, reduce speed, and even come to a complete stop and start again, if necessary.



Surround View Monitor (SVM) (SX Tech Pack & GT Tech Pack only) When maneuvering in confined spaces, multiple cameras give you a zoomable, 360° overhead view around the vehicle, so you can steer and park with confidence.



Safety | Efficiency | Convenience

DRIVE WiSE is Kia's sub-brand encompassing the latest Advanced Driver Assistance System (ADAS) technologies that ensure the ultimate in occupant and pedestrian safety, while never sacrificing the pleasure of driving. DRIVE WiSE helps to eliminate the tediousness and fatigue from even the most stressful daily commutes.




Forward Collision-avoidance Assist (FCA) (SX Tech Pack & GT Tech Pack only)


FCA uses a front view camera and front radar to detect vehicles, pedestrians or cyclists ahead. By warning and braking automatically, it can help you avoid or reduce the severity of an accident.

The right balance of power and finesse.

Easy to maneuver and fun to drive, the new, lighter-weight Sorento is available with a choice of spirited and efficient engines, while the transmissions give you precise control over shift points. Terrain settings optimize the vehicle systems for specific road surfaces.



Smartstream D2.2 diesel engine This quiet, efficient, low-vibration diesel powerplant yields 202 ps at 3,800 rpm with maximum torque output of 440Nm across a wide 1,750-2,750 rpm range.





Snow mode

Simply select the Multi-Terrain Control's SNOW mode and the advanced AWD system employs variable power delivery to the rear wheels to optimize tire traction on slippery snow-covered roads.

Drive mode

Switch between 'Drive' and 'Terrain' modes with the simple push of a button. Turn the knob to select the mode that suits you best: Comfort for everyday driving, Eco for optimal fuel efficiency, Sport for quicker acceleration, or Smart which employs a learning algorithm that automatically adjusts gear shift intervals based on recent driving patterns.

Multi-Terrain Control (GT Tech Pack only)

On challenging surfaces, Snow, Mud and Sand modes ensure optimal tire traction over different road conditions. A quick glance at the center cluster or AVN will confirm Terrain mode status.

Sand mode

Mud mode

Enjoy maximum traction even on muddy roads thanks to a new coupling unit that provides electronically controlled torque distribution among the four wheels. Upon sensing individual wheel slip, the smart controller automatically compensates by increasing torque to the wheels with greater traction.

The smart controller automatically adjusts the power distribution ratio between the front and rear axles and will automatically allocate the correct amount of torque and/or braking power to individual wheels to ensure the highest level of safety on sandcovered surfaces.



8-speed DCT Count on smooth shifts with the 8-speed Duel Clutch Transmission. Its algorithms make gear changes quick and seamless, and help to maximize fuel efficiency.



Electronic Parking Brake (EPB) The Electronic Parking Parking brake can be applied and released by a switch in the center console.



Paddle shift levers

Access more torque sooner and choose your own shift points for the 8-speed automatic transmission instantly, without taking your hands from the steering wheel. The levers are mounted right at your fingertips.

Occupant safety is our first and foremost priority.

Sudden bumps in the road. An icy patch. Tricky curves ahead. The Sorento is designed to respond to these situations before you're even aware of them, and helps you stay in control. It also helps protect you from the sudden and complex mix of forces that materialize during an impact.



Phenomenal torsional rigidity and hot-stamped steel

Lighter steel body members are engineered for substantial torsional rigidity, or resistance to twisting forces, so bumps in the road are absorbed with precision, while impact forces during a collision are managed in ways that better protect cabin occupants. Hot-stamping adds strength to steel in critical spots.

Triple-ring structure

The multi-ring body structure, including B- and C-pillars, hatch opening, roof, and crossmembers, gives Sorento superior body rigidity.

Stronger front structure

A new crossmember and side members at the front of the engine compartment, coupled with reinforcements at the front of the cabin, offer better protection.

Reinforced door openings

Integrated hot stamping of the steel around the doors give the Sorento cabin a new level of protection.

Fortified tailgate opening

Reinforcements around the rear hatch help protect occupants and keep the rear liftgate functional in the event of a collision.



Advanced AWD Coupling (GT Tech Pack only)

The electronic control AWD coupling system continuously monitors driving conditions and the driver's intentions, while distributing torque accordingly to the front and rear axles. The system is optimally controlled with Terrain Mode (Sand/Mud/Snow) and Drive Mode (Comfort/Eco/Sport) settings. The system also adds stability during cornering, helps eliminate unintended over- and understeer by reducing unwanted traction forces at the front and rear axles, and helps reduce fuel consumption and emissions.

Column-type motor-driven power steering (C-MDPS)

A firm, solid feel and unprecedented steering response are simultaneously achieved with optional C-MDPS.

Reinforced front subframe

The front subframe is reinforced and optimized with a new box-shaped geometry for durability, ride, and impact load management.

Sloped front strut bearing

7-airbag system

Suspension friction has now been reduced at every angle of steering input by applying a rearward slope to the front strut bearing.



To help protect occupants and potentially reduce

injuries in the event of a collision, driver & front

Passenger, front side, side curtain, centre front

airbags (in between driver & passenger) are provided. The centre front protects front passengers

from hitting each other during a collision.



Vehicle Stability Management (VSM) Continuously monitoring road conditions, VSM helps to protect occupants by automatically controlling the steering and brakes when the road gets bumpy.



Hill-start Assist Control (HAC) HAC prevents the vehicle from rolling backward when at a standstill on an incline by gently applying the brakes for up to two seconds while you move your foot from the brake pedal to the accelerator.



Electronic Stability Control (ESC) Electronic Stability Control (ESC) automatically applies braking to help you stay on course when it detects potential skidding.

Personalisation and amenities.



Panoramic Sunroof with Tilt & Slide Function



2nd row console airvent



3rd row rear air conditioning system






10.25" infotainment system with Apple CarPlay and Android Auto Connectivity

Steering wheel remote controls



Dual-zone full auto air conditioning system and 3rd row rear air conditioning system



Heated and ventilated front seats



Integrated memory system (IMS)



1st row seat back USB charger

Personalisation and amenities.



Electric 2nd row walk-in switch



Walk-In Device (Rear)



Hidden rear wiper



Seatback double pocket







Rear door armrest cup holder

Driver's seat adjuster



3rd row armrest cup holder

Keeping your priorities in the right place.

Making it safely to your destination. Exploring new places. Spending quality time with family and friends. All are excellent reasons to choose the Kia Sorento. So get in, buckle up, and prepare for the best kind of surprises.

Interior trim choices.

The interior upholstery, carpet and trim selections for the Sorento offer a range of comfortable, refreshingly stylish combinations. Wood grain, metallic and textured surfaces add visual appeal, while all interior materials were designed for durability, ease of cleaning, and long-lasting, unfading color.



3D Surface Decoration Film + 3D Embossing (SX Tech Pack & GT Tech Pack only)



Metallic Paint + 3D Embossing (SX only)



Black Interior





Radiator grill (Glossy black paint)



Rear combination lamps (LED type)





Outside mirror & repeater



Side door molding

Wheels



18-inch 235/60R18 alloy wheel (SX & SX Tech Pack only)



19-inch 235/55R19 alloy wheel (GT Tech Pack only)

Exterior Colors

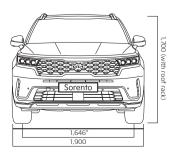
Snow White Pearl	Silky Silver	Steel Gray
(SWP)	(4SS)	(KLG)
Aurora Black Pearl	Platinum Graphite	Essence Brown
(ABP)	(ABT)	(BE2)
Gravity Blue	Runway Red	Mineral Blue
(B4U)	(CR5)	(M4B)

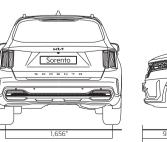
Dimensions (mm)

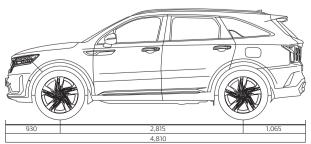
	* Based on 19-inch wh	
Overall length	4,810	
Overall width	1,900	
Overall height	1,700 (with roof rack)	
Wheelbase	2,815	
Wheel tread (front/rear)	1,646/1,656*	

Overhang (front/rear)	930/1,065
Leg room (1 st /2 nd /3 rd)	1,052/1,060/752
Head room (1 st /2 nd /3 rd)	1,024/994/935
Shoulder room (1st/2nd/3rd)	1,500/1,475/1,345
Minimum ground clearance	176

	SX & SX Tech Pack	GT Tech Pack
Fuel consumption (ℓ/100km)	5.7	6.0
CO2 Emission (g/km)	149	159
VES Banding	В	C1







Cycle & Carriage Aftersales Service keeps your car in its prime.

We care for you the same way we care for our family. Experience the Cycle & Carriage Kia Service spirit as we welcome you at our Kia Authorised Service Centres.

With more than a century in the automotive industry, we can assure you that you will enjoy the most comprehensive customer support and exceptional service experience by well-trained professionals, using state-of-the-art technologies, diagnostic tools and genuine parts to keep your Kia vehicle running in peak condition. All Kia genuine parts come with 2 years or 40,000km (whichever comes first) warranty.

This is our commitment to you.






Industry-leading warranty.

We are confident of the quality and durability of every Kia vehicle, having undergone stringent pre-delivery processes and checks before being delivered in pristine condition. We are so confident that your new Kia car will enjoy a 5-year unlimited mileage warranty and a 10-year engine warranty.





From the date of registration, your new Kia car is covered against defects in materials and workmanship for a period of 5 years of factory unlimited mileage.

On top of that, starting from 1 June 2014, your Kia car will come with a 10-year engine warranty, subject to a maximum mileage of 200,000km or 10 years, whichever is earlier. This engine warranty from Cycle & Carriage will take effect immediately after the expiry of the manufacturer's.



Kia Service Centres 241 Alexandra Road | Tel: 6427 8800 209 Pandan Gardens | Tel: 6568 4555 330 Ubi Road 3 | Tel: 6746 1000 600 Sin Ming Avenue | Tel: 6932 8000



Kia Sorento Features



12.3" LCD Supervision Cluster (SX Tech Pack and GT Tech Pack only)

Technical Data

VES banding:



GT Tech Pack

Smart Cruise Control (SX Tech Pack and GT Tech Pack only)

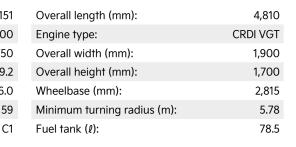
В



Blind-spot View Monitor (SX Tech Pack and GT Tech Pack only)

Displacement (cc): 2151 2151 Max power (ps/rpm): 202 / 3,800 202 / 3,800 Max torque (Nm/rpm): 440 / 1,750-2,750 440 / 1,750-2,750 0 - 100km/h (s): 9.0 9.2 Fuel consumption (*l*/100km): 5.7 6.0 CO₂ emission (g/km): 149 159

SX & SX Tech Pack









Specifications

Specifications			
Exterior Allow Disc	SX 10//	SX Tech Pack	GT Tech Pack
Alloy Rim	18″	18″	19″
LED headlamps	•	•	•
Auto headlight control	•	•	•
Daytime LED running lights	•	•	•
Rear spoiler with HMSL	•	•	•
Front & rear LED foglights	•	•	•
Rear LED combination lamps	•	•	•
Accoustic Film (Windshield)	•	•	•
Panoramic Sunroof with Tilt & Slide Function	•	•	•
Roof rack	•	•	•
Side Steps	-	-	•
nterior			
10.25" touchscreen infotainment with Apply CarPlay and Android Auto Connectivity	•	•	•
Electric Seat Adjustment and 2 Position Seat Memory	•	•	•
Walk-In Device (Rear)	•	•	•
60:40 Split Folding Rear Seats	•	•	•
LED Interior Lighting	•	•	•
3rd Row Aircon	•	•	•
Retractable Rear Door Sunshade Curtain	•	•	•
2.3" TFT LCD supervision cluster	-	•	•
Comfort and Convenience			
Auto up/down window control	•	•	•
eather steering wheel	•	•	•
Smart key & button start	•	•	•
Steering wheel audio remote control	•	•	٠
Drive mode select	•	•	•
Paddle shifter	•	•	•
Tyre pressure monitoring system	•	•	•
Rain sensing wipers	•	•	•
Smart power tailgate with customizable height	•	•	•
Heated and ventilated front seats	•	•	•
Wireless smartphone charger	•	•	•
Parking distance warning	•	•	٠
BOSE premium 12 speaker sound system	-	•	•
Interior Mood Lighting	-	•	•
Head-Up Display (HUD)	-	•	•
Blind-spot Collision-avoidance Assist	-	•	٠
ane Keeping Assist	-	•	•
Forward Collision-avoidance Assistance	-	•	•
Blind-spot View Monitor	-	•	•
Cruise Control	•	-	-
Smart Cruise Control	-	•	•
Rear view monitor with parking guidance	•	-	-
Surround View Monitor	-	•	•
All-wheel Drive	-	-	•
Multi-terrain Control (Snow, Mud, Sand)	-	-	•
Safety and Security			
Advanced 7-airbag system	•	•	•
17" front and rear brake discs	٠	•	•
Anti-lock Braking System	٠	•	٠
Electronic Stability Control	•	•	•
Downhill-assist Control	۲	•	۲
Multi-collision Brake Assist	•	•	٠
Electric parking brake with autohold	•	•	•



facebook.com/kia.sg



instagram.com/kia_sg

Cycle & Carriage Kia Pte Ltd Kia Showroom: 239 Alexandra Road S(159930) Tel: 6866 1666 www.kia.sg / www.kia.com



Images used are for illustration purposes only. All Kia passenger vehicles are covered by a 5-year unlimited mileage factory warranty and a 10-year engine warranty. All specifications are subject to change without prior notice from Cycle & Carriage Kia Pte Ltd. Printed in March 2022.